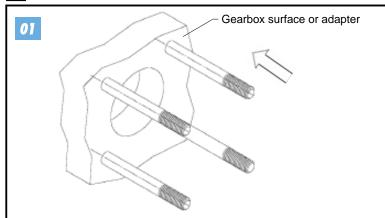
## **MOUNTING INSTRUCTIONS FOR**

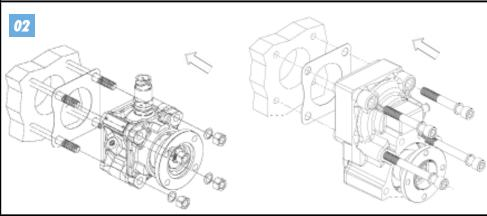
### **REAR PTO ISO 7707 TYPE**

- If necessary, drain the gearbox oil and remove the cover plate.
- Clean the mounting pad with a scraper or wire brush paying attention to prevent dirt from entering the transmission.
- Check that the installation is done by using original HYVA's Mounting Kit.

#### **FLANGE VERSION PTO**

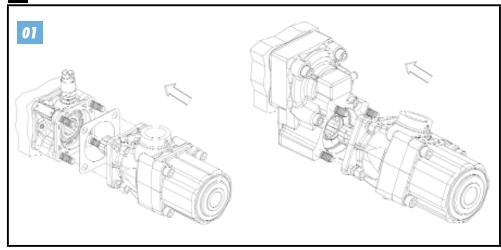


Using Loctite (medium sealing – Loctite 243, Loxeal 55-03 or similar), install the studs supplied with the mounting kit with a 30Nm tightening torque.



Place mounting gaskets included in the mounting kit and fit the PTO onto the gearbox. Screw the nuts with driving torque 80 Nm

#### PTO FOR DIRECT PUMP FITTING

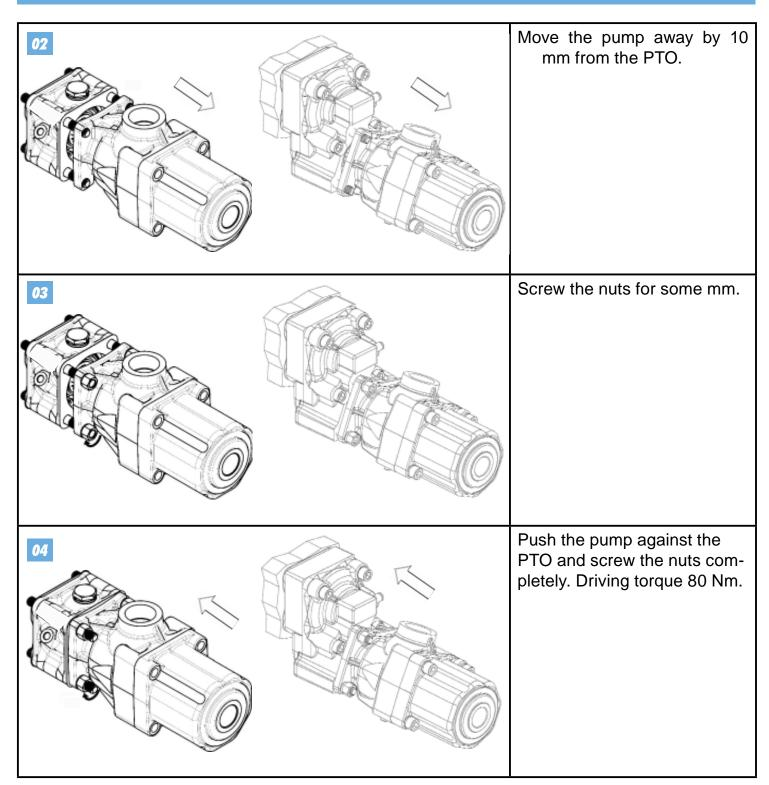


Fit the pump onto the PTO placing the gasket included in the mounting kit



# **MOUNTING INSTRUCTIONS FOR**

## **REAR PTO ISO 7707 TYPE**



The pump shown in the present sheet is just an example.

